J-REIT Monthly March 2017



Sumitomo Mitsui Asset Management

Sumitomo Mitsui Asset Management Company, Limited Atago Green Hills MORI Tower 28th Floor 2-5-1 Atago Minato-ku, Tokyo 105-6228 Japan http://www.smam-jp.com/english/

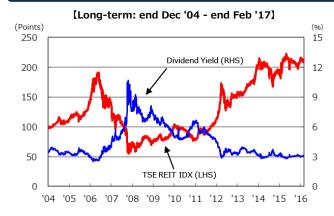
1. J-REIT Market Monthly Review (for February 2017)

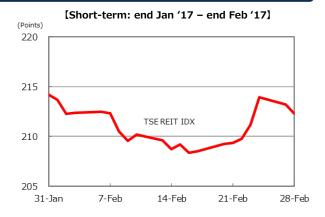
In February 2017, the TSE REIT Index (with dividends) dropped 0.92% on negative effects from rise in long-term Japanese government bond yields and a series of public offerings (POs) in February creating an excess supply in the J-REIT market.

The J-REIT market moved on a soft undertone until the mid-month as market fear loomed over possible deterioration in the supply-demand balance caused by a number of POs accompanying property acquisitions. Furthermore, rising long-term JGB yields, which temporarily touched the one-year high, also weighed on the market. In the second half of the month, the market once rebounded on falling long-term bond yields, based on the market view that BoJ would increase visibility in the JGB purchasing operations. Yet over the month, the J-REITs closed in negative territory. By sector, the Residential sector outperformed while the other sectors underperformed. January office vacancy rate in Tokyo five central wards increased to 3.74%, however, rent increases continued stably.

In February, BoJ bought JPY6.0 bn worth of J-REITs, by five time purchases.

TSE REIT Index (with dividends)





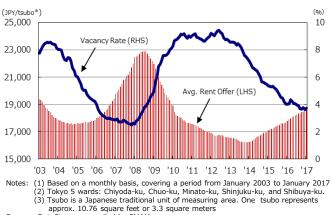
TSE REIT Index	As of 28-Feb-17	1week ago 21-Feb-17	1month ago 31-Jan-17	3months ago 30-Nov-16	6months ago 31-Aug-16	1year ago 29-Feb-16	3years ago 28-Feb-14
Index	3,376.46	3,330.63	3,407.69	3,298.65	3,325.60	3,361.11	2,524.48
%change	-	1.4%	-0.9%	2.4%	1.5%	0.5%	33.7%

Note: (1)TSE REIT Index (w/ dividends) of the last trading day of a month. 12/31/'04 = 100%chg: changes for each period (2) Source: DataStream, compiled by SMAM.

Top 10 REIT Constituents in J-REIT

(# of TSE REIT Index Components: 57) REIT CODE Weight (%) NIPPON BUILDING FUND J8951 7.5 1 2 JAPAN REAL ESTATE INV. J8952 7.0 6.0 3 NOMURA RLST. MASTER FUND 13462 4 JAPAN RET.FD.INV. 18953 5.0 5 UNITED URB.INV. J8960 4.6 6 ORIX JREIT J8954 3.9 7 NIPPON PROLOGIS REIT J3283 3.7 8 DAIWA HOUSE REIT INV. 18984 3.6 9 JAPAN PRIME REALTY INV. J8955 3.5 10 ADVANCE RESIDENCE INV. J3269 3.5 Others 51.9 Total 100.0 Source: DataStream, compiled by SMAM (As of the end of February 2017)





Source: DataStream, compiled by SMAM

Please read this disclaimer carefully. • This material is for non-Japanese institutional investors only. • The research and analysis included in those opinions or yourdomest the accurate the principal of the second analysis included in this report, and those opinions or yourdomest thereof, are intended to introduce or demonstrate capabilities and expertise of Sumtomo Mitsui Asset Management Company, Ltd. (hereinafter "SMAM"), or to provide information on investment strategies and opportunities. Therefore this material is not intended to offer or solicit investments, provide investment advice or service, or to be considered as disclosure documents under the Financial Instruments and Exchange Law of Japan. • The expected returns or risks in this report are calculated based upon historical data and/or estimated upon the economic outlook at present, and should be construed no warrant of future returns and risks. • Past performance is not necessarily indicative of future results. • The investment missing enditises and the second so on includer/effect and investment management (tex), transacting costs, etc. • The investment products or strategies on orgunarate future results. The investments may suffer losses and the results of investments, including such losses, belong to the client. • The receiptent of this report must make its own independent decisions and the results of investments, including such losses, belong to the client. • The receiptent of this report must make its own independent decisions and the results of investments. The investments may suffer losses and the results of investments, including such losses, belong to the client. • The receiptent of this report must make its own independent decisions and the results of investments. The investment management future returns and the results of investments, including such losses, belong to the client. • The receiptent of this report must make its own independent decisions and the results of investments in the report to this report must make its own in regarding investments. • The opinions, outlooks and estimates in this report do not guarantee future trends or results. They constitute SMAM's judgment as of the date of this material and are subject to change without notice. • The awards included in this report are based on past achievements and do not guarantee future results. • The intellectual property and all rights of the benchmarks/indexes belong to the publisher and the authorized entities/individuals. • This material has been prepared by obtaining data from sources which are believed to be reliable but SMAM can not and does not guarantee future results. • The intellectual property and all rights of the benchmarks/indexes belong to the publisher and the authorized entities/individuals. • This material has been prepared by obtaining data from sources which are believed to be reliable but SMAM can not and does not guarantee lis completeness or accuracy. • All rights, titles and interests in this material and any content contained herein are the exclusive properties of SMAM, except as otherwise stated. It is strictly prohibited from using this material for investments, and the output of the state of the strictly prohibited from using this material for investments. reproducing/copying this material without SMAM's authorization, or from disclosing this material to a third party

Registered Number: Kanto Local Finance Bureau (KINSHO) No. 399 Member of Japan Investment Advisers Association, The Investment Trusts Association, Japan and Type II Financial Instruments Firms Association Sumitomo Mitsui Asset Management Company, Limited

Global REIT Monthly

March 2017

Sumitomo Mitsui Asset Management

Sumitomo Mitsui Asset Management Company, Limited Atago Green Hills MORI Tower 28th Floor 2-5-1 Atago Minato-ku, Tokyo 105-6228 Japan http://www.smam-jp.com/english/

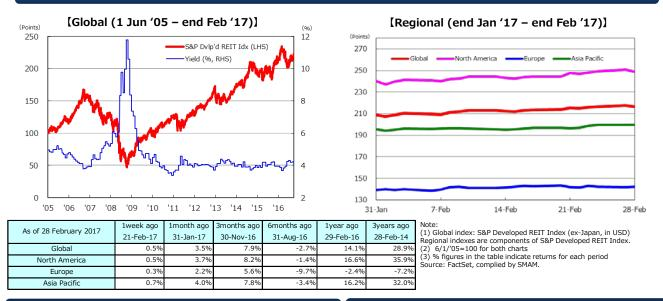
1. Global REIT Market Monthly Review (for February 2017)

The S&P Developed REIT Index (ex-Japan, with dividends, USD base) gained 3.5% in February. On a local currency basis, the REIT return posted +3.6% whereas the Forex return was negative at -0.1%.

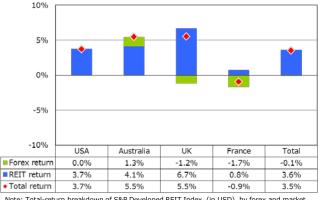
Over the month, the US REIT market moved upward on the back of lower US long-term treasury yields. The US yields dropped slightly due to Fed Chair Janet Yellen's Congressional testimony, which were almost in line with market projection, as well as concerns over political risk in Europe. The European REIT markets climbed thanks to declines in long-term bond yields of the major countries in the region. In particular, the UK market jumped as the market reflecting on the preceding over-reaction to Brexit issue. Continued capital inflow from foreign investors also boosted the market. As for Australia, the REIT market grew as a result of falling long-term yields and favorable earnings of some individual REITs.

Regarding the Forex factor, the yen advanced against US dollar and euro except versus Australian dollar.

2. Global REIT Index (in USD)

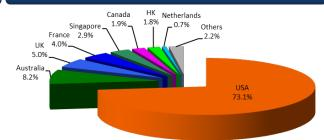


3. Return Contribution by Factors (Feb'17)



Note: Total-return breakdown of S&P Developed REIT Index (in USD) by forex and market factors, by countries. Source: FactSet, complied by SMAM.

4. Global % Weight by Markets (Feb'17)



[Number of the Index component stocks: 322]

	USA	Australia	UK	France	Total
% weight	73.1%	8.2%	5.0%	4.0%	100%
Monthly Return	3.7%	5.5%	5.5%	-0.9%	3.5%
Contribution	2.7%	0.4%	0.3%	0.0%	-

Note: (1) S&P Developed REIT Index breakdown by country (ex-Japan, in USD). (2) Contribution is calculated by multiplying each country's % weight by Monthly Return Source: FactSet, complied by SMAM.

Please read this disclaimer carefully. • This material is for non-Japanese institutional investors only. • The research and analysis included in this report, and those opinions or judgments as outcomes thereof, are intended to introduce or demonstrate capabilities and expertise of Sumitomo Mitsui Assed Management Company, Ltd. (hereinater 'SMAM'), or to provide information on investment strategies and opportunities. Therefore this material is not intended to offer or solicit investments, provide investments and cxhange as outcomes thereof, are intended to introduce or demonstrate capabilities and expertise of Sumitomo Mitsui Assed Management Company, Ltd. (hereinater 'SMAM'), or to provide information on investment strategies and opportunities. Therefore this material is not intended to offer or solicit investments, and choud be construed now arrant of future returns or risks in this report are calculated based upon historical data and/or estimated upon de simulates in thiotical are turns on this terport are calculated based upon historical data and/or estimated to intercoments. The resetter there results are turned to intercoments. The investments may suffer losses and the results of investments, include/reflect any investments, and estimates in this report and estimates in this report may suffer losses and the results of investments, include/reflect any investments. The encipient of this report mask is nown independent decisions achievements and do not guarantee future results. • The intellectual property and all rights of the benchmarks/induces belong to the calculation dentities induced antibility prohetational the date of this material and are subject to change without notics. • The intellectual property and all rights of the benchmarks/induces belong to the calculation attrated in the subject to change without notics. • The evalue bilise and interests in this material and an subject to change without notics. • The intellectual property and all rights on the benchanks/induces belong to the calculating ma

Registered Number: Kanto Local Finance Bureau (KINSHO) No. 399 Member of Japan Investment Advisers Association, The Investment Trusts Association, Japan and Type II Financial Instruments Firms Association © Sumitomo Mitsui Asset Management Company, Limited